

Proven Team, Proven Approach:

The First and Only Pure Play Uranium Royalty Company

Corporate Presentation April 2024

URANIUM ROYALTY CORP

FORWARD-LOOKING STATEMENT

Forward-Looking Statements

The information contained herein contains 'forward-looking statements' within the meaning of the United States Private Securities Litigation Reform Act of 1995 and 'forward-looking information' within the meaning of applicable Canadian securities legislation ("forward-looking statements"). "Forward-looking statements" include, but is not limited to, statements with respect to the activities, events or developments that Uranium Royalty Corp. ("URC" or the "Company") expects or anticipates will or may occur in the future. Such statements can be generally identified by the use of terms such as "may", "will", "expect", "intend", "believe", "plans", "anticipate" or similar terms. Forward-looking statements are based on the then current expectations, beliefs, assumptions, estimates and forecasts about URC's business and the industry and markets in which it operates. Forward-looking statements are made based upon numerous assumptions and although the assumptions made by the Company in providing or making forward-looking statements are considered reasonable by management at the time, there can be no assurance that such assumptions will prove to be accurate. Forward-looking statements also involve known and unknown risks and uncertainties and other factors, which may cause actual results, performances and achievements of URC to differ materially from any projections of results, performances and achievements of URC, including, without limitation, URC's limited control and access to data to the projects underlying its interests, commodity risks, interest rate risks, investment price risks, currency risks, counterparty risks, proposed acquisitions may not be completed as contemplated or at all, risks faced by the operators and owners of the projects underlying URC's interests, government and environmental regulation, delays in mine development, risks related to global pandemics, including the novel coronavirus (COVID-19) global health pandemic, and the other risk factors described in the Annual Information Form and other f

Technical Information

The scientific and technical information included herein and in the Company's public disclosures relating to the properties underlying the Company's royalty and other interests are based primarily on information publicly disclosed by the owners or operators of such properties. As a royalty holder, the Company has limited, if any, access to the properties subject to its interest and generally relies on publicly available information regarding these properties and related operations and generally has no ability to independently verify such information. Accordingly, there can be no assurance that such third-party information is complete and accurate. Additionally, such publicly available information may relate to a larger property area than that covered by the Company's interests. Certain of the scientific and technical information herein has been prepared by the underlying owners and operators under Subpart 1300 of Regulation S-K in the United States ("S-K 1300") and the 2012 Edition of the Australasian Code for Reporting of Exploration Results, Mineral Resources and Ore Reserves (JORC), which differ from Canadian National Instrument 43-101"). Additionally, unless otherwise indicated, the scientific and technical information prepared under NI 43-101 and JORC included herein may not be comparable to similar information made public by U.S. companies subject to the reporting and disclosure requirements of the SEC. It cannot be assumed that all or any part of a measured, indicated or inferred resource will ever be upgraded to a higher category. "Inferred mineral resources" have a greater amount of uncertainty as to their existence and great uncertainty as to their existence and great uncertainty as to their economic and legal feasibility. Darcy Hirsekorn, P.Geo., the Company's Chief Technical Officer, has supervised the preparation of and reviewed the technical information contained in this presentation. Darcy holds a B.Sc. in Geology from the University of Saskatchewan, is a qualified person as defined in NI 43-101

External Information

Where this presentation quotes any information or statistics from any external source, it should not be interpreted that the Company has adopted or endorsed such information or statistics as being accurate. The Company also advises investors that some of the information presented herein is based on or derived from statements by third parties, it has not been independently verified by or on behalf of the Company, and that no representation or warranty, express or implied, is made as to, and no reliance should be placed on, the fairness, accuracy, completeness or correctness of this information or any other information or opinions contained herein, for any purpose whatsoever.

No Investment Advice

This presentation is not, and is not intended to be, an advertisement, prospectus or offering memorandum, and is made available on the express understanding that it does not contain all information that may be required to evaluate and will not be used by readers in connection with, the purchase of or investment in any securities of URC or of any other entity. This presentation accordingly should not be treated as giving investment advice and is not intended to form the basis of any investment decision. It does not, and is not intended to, constitute or form part of, and should not be construed as, any recommendation or commitment by URC or any of its directors, officers, employees, direct or indirect shareholders, agents, affiliates, advisors or any other person, or as an offer or invitation for the sale or purchase of, or a solicitation of an offer to purchase, subscribe for or otherwise acquire, any securities, businesses and/or assets of any entity, nor shall it or any part of it be relied upon in connection with or act as any inducement to enter into any contract or commitment or investment decision whatsoever. Readers should not construe the contents of this presentation as legal, tax, regulatory, financial or accounting advice and are urged to consult with their own advisers in relation to such matters.

U.S. Non-Solicitation

This presentation is not an offer of securities for sale in the United States and is not an offer to buy any securities of URC nor shall it form the basis of, or be relied upon in connection with any contract for purchase or subscription. The securities of URC have not been and will not be registered under the Securities laws of any state and may not be offered or sold in the United States absent registration or pursuant to an applicable exemption therefrom.

INVESTMENT HIGHLIGHTS

First Mover Advantage	URC is the first company to apply the successful royalty and streaming business model exclusively to the uranium sector		
C\$330M Liquid Assets	Strong balance sheet, which positions it to capitalize on accretive uranium royalty and streaming acquisition opportunities		
Physical Uranium Ownership	Through opportunistic market purchases, the supply stream with CGN Global, and its strategic arrangement with London-listed Yellow Cake plc, URC holds interests in physical uranium, acquired at cyclical lows		
Large & Diversified Royalty Portfolio	 Portfolio includes interests on 18 development, advanced, permitted and producing uranium projects in multiple jurisdictions, including royalties on the world class McArthur River and Cigar Lake mines 		
Expertise	 Management and board possess decades of uranium industry experience, including senior executive and advisory roles to prominent companies and governments in the sector 		
URC is well positioned to take advantage of current market conditions as a provider of alternative capital to the uranium sector			

MANAGEMENT & BOARD



Management



SCOTT MELBYE (President, CEO & Director)

- Uranium industry veteran with 40 years experience including Executive roles with Cameco, Uranium One & Uranium Participation Corp.
- Former Strategic Advisor to Kazatomprom
- Executive VP of Uranium Energy Corp.
- Based in Denver



DARCY HIRSEKORN (Chief Technical Officer)

- Professional geoscientist with over 25 years experience at Cameco
- Part of exploration groups that outlined over 200Mlbs of uranium
- Based in Saskatoon



JOSEPHINE MAN (Chief Financial Officer)

- Former partner at Ernst & Young LLP
- Over 20 years experience working with public companies, primarily in the mining industry
- Based in Vancouver



YONG-JAE KIM (General Counsel & Corporate Secretary)

- Over 20 years experience in legal practice and corporate counsel
- Former partner at Gowling WLG (Canada) LLP within the corporate finance group in the resource sector
- A member of the Law Society of British Columbia
- Based in Vancouver

Board of Directors



AMIR ADNANI (Chairman)

- Entrepreneur and Founder, President & CEO of Uranium Energy Corp. (UEC: NYSE American)
- Co-Chairman of GoldMining Inc. (GOLD: TSX, GLDG: NYSE American)
- · Based in Vancouver



VINA PATEL (Director)

- 18 years experience raising capital from U.K. and European institutional investors in mining and exploration equities, including uranium companies
- Formerly: Head of London Institutional Sales for Haywood Securities
- · Based in London, U.K.



NEIL GREGSON (Director)

- Qualified mining engineer with over 30 years experience in asset management in the resources sector
- Formerly: Portfolio Manager J.P. Morgan Asset Management Global Equities Team based in London; Senior Portfolio Manager, Natural Resources of CQS Asset Management; Head of Emerging Markets of Credit Suisse Asset Management
- Based in London, U.K.

Strategic Partner



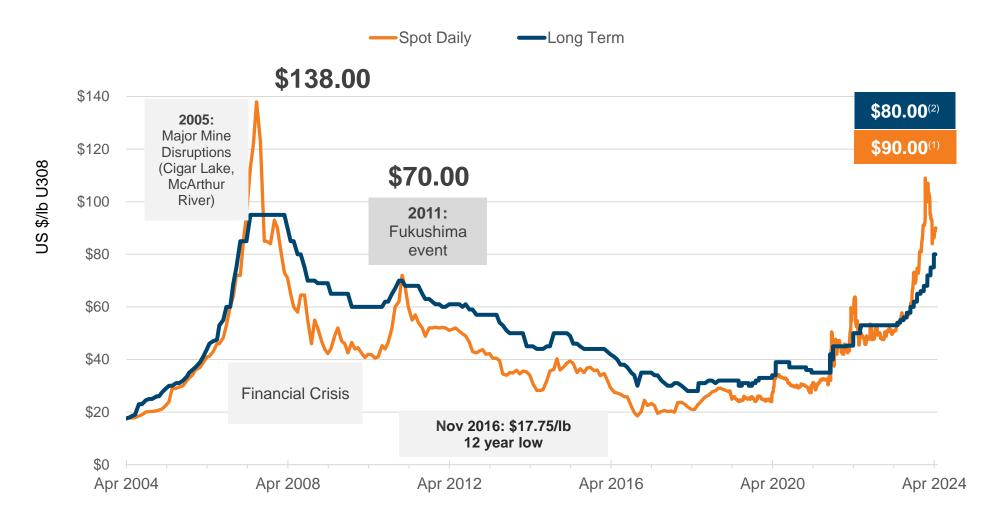
URANIUM ENERGY CORP

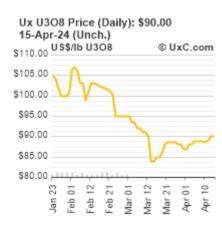
(UEC: NYSE American)

- Initial shareholder
- Strategic partner, ongoing technical and operational support



FUNDAMENTALS FAVOR SIGNIFICANT PRICE APPRECIATION-PRICES STILL WELL BELOW PREVIOUS HIGHS



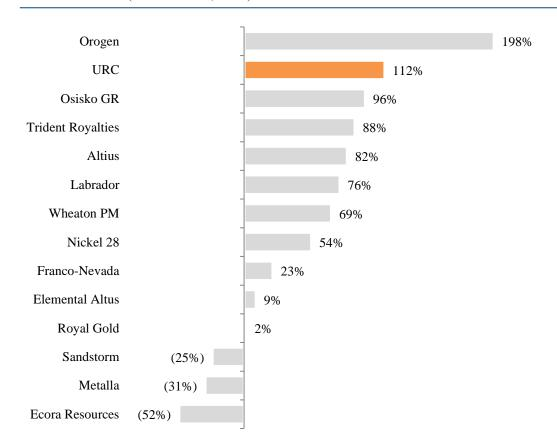


Source: (1) Numerco, UxC, LLC: www.uxc.com Apr 15, 2024 (2) TradeTech Mar 31, 2024

RELATIVE PERFORMANCE

Peer Group Analysis

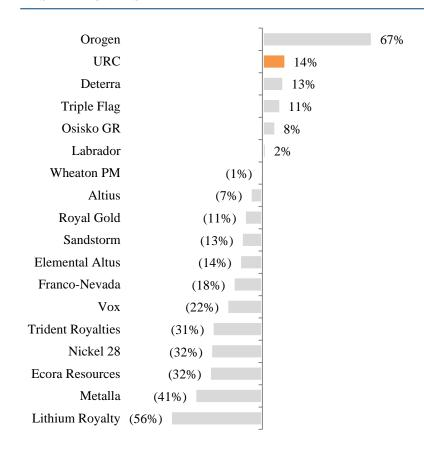
SINCE URC IPO (December 11, 2019)⁽¹⁾



Source: Company disclosure, FactSet Note: Market data as of March 18, 2024

(1) Excludes peers not yet public at time of URC IPO. Figures are shown in USD and adjusted for reinvested dividends, where applicable.

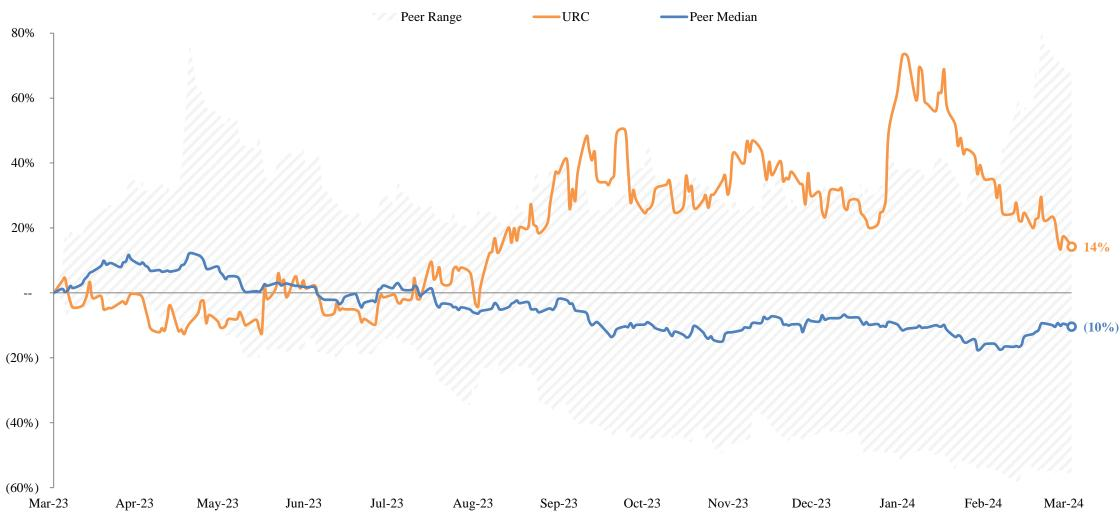
LAST 12 MONTHS



URANIUM ROYALTY CORP

RELATIVE PERFORMANCE – LAST 12 MONTHS

Peer Group Analysis



Source: FactSet Notes:

- (2) Market data as of March 18, 2024
- (3) Peer Group includes Altius, Deterra, Ecora Resources, Elemental Altus, Franco-Nevada, Labrador, Lithium Royalty, Metalla, Nickel 28, Orogen, Osisko GR, Royal Gold, Sandstorm, Trident Royalties, Triple Flag, Vox, Wheaton PM.

⁽¹⁾ Shown in USD and adjusted for reinvested dividends, where applicable

CAPITALIZATION & OWNERSHIP PROFILE

Shares Outstanding 120.2 Million

Warrants 14.8 Million⁽¹⁾

Options 1.7 Million

Fully Diluted 136.7 Million

KEY SHAREHOLDERS

Uranium Energy Corp. ALPS Advisors Inc

Mirae Asset Global Geosphere Capital

Investments Co. Sprott Inc

Millennium Management UBS AG

RECENT ACTIVITY

UROY: Nasdaq US\$2.38

Avg. Daily Vol.(3-mo): 1,642,272

URC: TSX

Avg. Daily Vol. (3-mo): 272,970

URC.WT: TSX C\$1.40

Market Cap C\$393 Million

As of Apr 15, 2024

Cash + Marketable C\$330 Million

Securities + Inventories (2)

ANALYST COVERAGE

cg/Canaccord Genuity Capital Markets

Katie Lachapelle

H.C.WAINWRIGHT&CO.

Heiko Ihle

PARADIGM

Gordon Lawson

- (1) All common share purchase warrants, except 0.09 million warrants, are trading on the Toronto Stock Exchange, C\$29.5 million cash to be received should all warrants be exercised.
- (2) Cash, marketable securities, and physical holdings at spot price of US\$85.00/lb U₃O₈ on March 15, 2024.

URANIUM ROYALTY CORP

PRICE TO NET ASSET VALUE URC HAS SIGNIFICANT RE-RATING POTENTIAL



^{1.} Source: Based on analyst consensus estimates of NAV as of February 20, 2024 as published by S&P Capital IQ. Provided for informational purposes only and not intended as a valuation of the company's assets.

^{2.} Refer to Note 2 on page 8

OUR STRATEGY:

BUILDING A DIVERSIFIED PORTFOLIO



Geographical

Multiple countries



Counterparty

Range of market capitalization



Various Stages of Development

Near, Medium, and Long-term Assets



Invest Across the Cost Curve

Maximizes leverage to uranium recovery



Physical Ownership of Uranium

Direct Exposure to Current Spot Price

URC's Diversified Approach is Well Suited to Investors Looking for Exposure to Uranium

URC's Portfolio



STRONG COUNTERPARTIES/OPERATORS

Counterparties and Operators include many of the sector's leading growth-oriented uranium companies























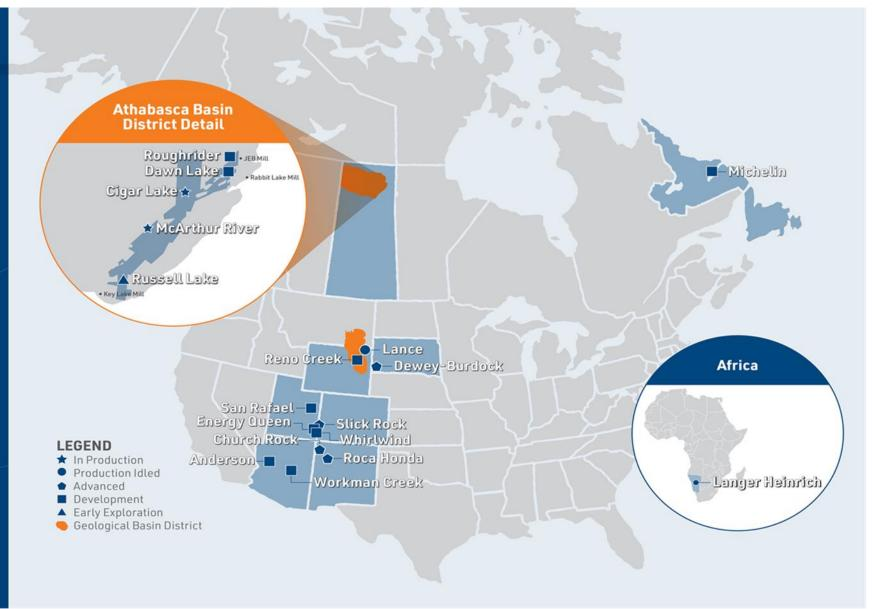






GLOBAL DIVERSIFIED ASSET PORTFOLIO

Global Diversified Asset Portfolio



STRATEGIC ASSETS – PHYSICAL URANIUM INVESTMENT

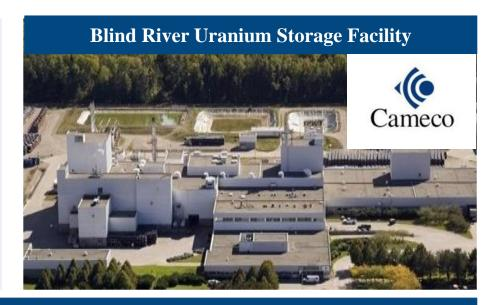
US\$32.5 M Gross Revenue

with gross profits of US\$8.0 M

Cumulative as of March 15, 2024:

- Purchased 3.1M lbs. at weighted average cost of US\$56.28/lb. U₃O₈
- Sold 0.55M lbs. at average sales price of US\$59.07/lb
- Total physical uranium concentrate inventory on hand of 2.6 million pounds
 U₃O₈ at a weighted average cost of US\$56.13/lb. U₃O₈.
- US\$235M in market value at US\$90.00/lb. (an increase of 60% since the acquisition dates)
- Commitment to purchase 0.35M lbs. from various market sellers at an average cost of US\$87.43/lb. between May 2024 and September 2024¹
- The Company has received the first delivery of 300,000 pounds U₃O₈ under its purchase agreement with CGN Global Uranium Ltd. This agreement provides URC with exposure to an aggregate 500,000 pounds U₃O₈ from 2023 through 2025 at a weighted average price of US\$47.71 per pound. The delivery of the remaining 200,000 pounds is expected to be completed in June 2024¹ and April 2025²







URC Rights in Yellow Cake Plc

Strategic Partnership - Yellow Cake Plc Investment

- URC has the option to acquire up to US\$21.25M (US\$2.5M US\$10M per year) of uranium until Jan 2028
- URC has an option to participate in any and all future uranium royalty and stream transactions Yellow Cake pursues on a 50:50 basis
- URC and Yellow Cake also plan to collaborate on future opportunities involving physical uranium

Yellow Cake Supply Agreement with Kazatomprom Yellow Cake has a long-term supply agreement with Kazatomprom, the world's largest uranium producer

- $(1) \ Expected \ delivery \ in \ June \ 2024 \ from \ CGN \ Global \ Uranium \ Ltd. \ is \ included \ in \ the \ commitment \ to \ purchase \ 350,000 \ pounds \ U_3O_8$
- (2) URC news release dated October 27, 2023

ROYALTY PORTFOLIO

World Class Athabasca Basin Royalties







■Key Lake Melt	WicArthur River	Cigar Lake/ waterbury	Roughrider
Royalty	1% GRR on 9% share ⁽¹⁾	20% NPI on 3.75% share (2)	1.98% NSR
Location	Sackatchawan Canada	Sackatchawan Canada	Sackatchawan Canada

Location	Saskatchewan, Canada	Saskatchewan, Canada	Saskatchewan, Canada
Owner / Operator	Cameco Corporation	Cameco Corporation	Uranium Energy Corp.
Orebody Type	Unconformity	Unconformity	Unconformity
Mine Type	Underground	Underground	Underground
Stage	In Production	In Production	Development

- Along with the Key Lake Mill, licensed to produce 25 Mlbs per year
 Overview
 Total historical packaged production of 340 Mlbs LLQ, as at
 - \bullet Total historical packaged production of 340 Mlbs $\rm U_3O_8$ as at December 31, 2023
 - 2023 Production of 13.5 Mlbs on a 100% basis

- Licensed to produce 18 Mlbs per year
- Historical production of 138.4 Mlbs as at December 31, 2023
- 2023 Production of 15.1 Mlbs on a 100% basis
- Discovered by Hathor Exploration in 2008
- Rio Tinto outbid Cameco and acquired Hathor for C\$654M
- Oct 2022, UEC acquired Roughrider Uranium Project from Rio Tinto for US\$150 M
- April 25, 2023 UEC releases Technical Report Summary

Reserves U ₃ O ₈ (Mlbs)			
Proven	316.8 ⁽³⁾	135.0 ⁽³⁾	-
Probable	63.8(3)	73.7 ⁽³⁾	-
Resources U ₃ O ₈ (Mlbs) ⁽⁴⁾			
Measured	$3.9^{(3)}$	10.1(3)	-
Indicated	3.1 ⁽³⁾	16.9(3)	27.8 ⁽⁵⁾
Inferred	2.4 ⁽³⁾	$20.0^{(3)}$	36.0 ⁽⁵⁾

- (1) The royalty acquired by URC does not apply to the entirety of the project but covers 100% of the reserves and resources attributed to the McArthur River project.
- (2) The NPI percentage will adjust to 10% in the future upon production of 200 million pounds from the combined royalty lands of the Dawn Lake and Waterbury Lake / Cigar Lake Projects. As a profit-based interest, this royalty will begin to generate revenue after cumulative expense accounts, including development costs, are exhausted. The royalty acquired by URC does not apply to the entirety of the project but covers 100% of the reserves and resources attributed to the Cigar Lake/Waterbury project.
- (3) Cameco Corporation Annual Information Form for the year ended December 31, 2023 copies of which are available under Cameco Corporation's profile at www.sedarplus.ca. Reserves and Resources on a 100% basis.
- (4) There is no certainty that all or any part of the mineral resources will be converted into mineral reserves. Mineral resources are stated exclusive of mineral reserves.
- (5) The estimates for Roughrider based on the S-K 1300 Technical Report Summary with an issue date of April 25, 2023 and available under Uranium Energy Corp.'s profile on EDGAR at www.sec.gov/edgar and on SEDAR+ at www.sec.gov

Athabasca Basin Royalties



⁽¹⁾ The NPI percentage will adjust to 10% in the future upon production of 200 million pounds from the combined royalty lands of the Dawn Lake and Waterbury Lake / Cigar Lake projects. As a profit-based interest, this royalty will begin to generate revenue after cumulative expense accounts, including development costs, are exhausted. The royalty acquired by URC does not apply to the entirety of the project but covers 100% of the reserves and resources attributed to the Dawn Lake project.

⁽²⁾ Cameco Corporation – Annual Information Form for the year ended December 31, 2023, copies of which are available under Cameco's profile at www.sedarplus.ca. Resources on a 100% basis.

⁽³⁾ There is no certainty that all or any part of the mineral resources will be converted into mineral reserves. Mineral resources are stated exclusive of mineral reserves.

ROYALTY PORTFOLIO

World Class Athabasca Basin Royalties

McArthur River (1% GOR on 9% share)(1)

• The mine is currently owned by a joint venture between Cameco (69.805%) and Orano (30.195%)

Along with the Key Lake Mill, licensed to produce 25 Mlbs per year

Overview⁽¹⁾

- Historical production of 340.0 Mlbs since it went into production in 1999 on a 100% basis
- Planned production of 18.0 Mlbs U₃O₈ in 2024 on a 100% basis
- 2023 Production of 13.5 Mlbs on a 100% basis



Proj	ect :	Loca	tion

Reserves (2)					
Tonnage Grade U ₃ O ₈					
Category	(kt)	$(\% U_3O_8)$	(Mlbs)		
Proven	2,047.3	7.02%	316.8		
Probable	520.7	5.55%	63.8		
Resources (2,3)					
	Tonnage	Grade	U_3O_8		
Category	(kt)	$(\% U_3O_8)$	(Mlbs)		
Measured	78.7	2.27%	3.9		
Indicated	60.6	2.30%	3.1		
Inferred	37.2	2.90%	2.4		



- (1) The royalty acquired by URC does not apply to the entirety of the project area but covers 100% of the reserves and resources attributed to the McArthur River project.
- (2) Cameco Corporation Annual Information Form for the year ended December 31, 2023, copies of which are available under Cameco Corporation's profile at www.sedarplus.ca. Resources and reserves on a 100% basis.
- (3) There is no certainty that all or any part of the mineral resources will be converted into mineral reserves. Mineral resources are stated exclusive of mineral reserves.

Overview

World Class Athabasca Basin Royalties

Cigar Lake/Waterbury (20% NPI on 3.75% share)(1)

- The Cigar Lake Joint Venture partners are currently Cameco (54.547%), Orano Canada Inc. (40.453%), and TEPCO Resources Inc. (5%)
- Licensed to produce 18 Mlbs per year
- Historical production of 138.4 Mlbs as at December 31, 2023 on a 100% basis
- Operation expected to produce 18.0 Mlbs of U₃O₈ in 2024 on a 100% basis
- 2023 Production of 15.1 Mlbs on a 100% basis
- Conversion of 73.4 million pounds U₃O₈ (100% basis) of indicated resources in the Cigar Lake Extension (previously Phase 2) orebody to probable reserves in Q4 2023



Reserves (2)				
	Tonnage	Grade	U_3O_8	
Category	(kt)	$(\%\ U_3O_8)$	(Mlbs)	
Proven	338.1	18.11%	135.0	
Probable	217.5	15.36%	73.7	
Resources (2,3)				
	Tonnage	Grade	$\mathrm{U_{3}O_{8}}$	
Category	(kt)	$(\%\ U_{3}O_{8})$	(Mlbs)	
Measured	86.3	5.32%	10.1	
Indicated	143.6	5.33%	16.9	
Inferred	163.4	5.55%	20.0	



- (1) The NPI percentage will adjust to 10% in the future upon production of 200 million pounds from the combined royalty lands of the Dawn Lake and Waterbury Lake / Cigar Lake projects. As a profit-based interest, this royalty will begin to generate revenue after cumulative expense accounts, including development costs, are exhausted. The royalty acquired by URC does not apply to the entirety of the project but covers 100% of the reserves and resources attributed to the Cigar Lake/Waterbury project.
- (2) Cameco Corporation Annual Information Form for the year ended December 31, 2023, copies of which are available under Cameco's profile at www.sedarplus.ca. Reserves and Resources on a 100% basis.
- (3) Mineral resources do not have demonstrated economic viability. There is no certainty that all or any part of the mineral resources will be converted into mineral resources are stated exclusive of mineral reserves.

ROYALTY CORP

ROYALTY PORTFOLIO

US ISR Royalties



- (1) Reno Creek, Dewey-Burdock, and the 4% GRR royalty on Lance do not apply to the entire project area covered by this estimate.
- (2) S-K 1300 Technical Report Summary on the Wyoming Hub and Spoke Project dated September 13, 2022, prepared for Uranium Energy Corp., and estimated in accordance with S-K 1300.
- (3) Lance resources and production guidance sourced from Peninsula Energy Limited December 2022 Quarterly Activities Report dated January 30, 2023, and made in accordance with JORC.
- (4) Dewey-Burdock resources sourced from the technical report titled "NI 43-101 Technical Report, Preliminary Economic Assessment, Dewey-Burdock Uranium ISR Project, South Dakota, U.S.A.", with an effective date of December 3, 2019, prepared for Azarga Uranium Corp., a wholly owned subsidiary of enCore Energy, and made in accordance with NI 43-101.
- (5) Churchrock resources sourced from the technical report titled "Technical Report on the Churchrock Uranium Project, McKinley County, New Mexico, USA" with an effective date of February 22, 2023, prepared for Laramide Resources Ltd. and made in accordance with NI 43-101.
- (6) There is no certainty that all or any part of the mineral resources will be converted into mineral reserves. Mineral resources are stated exclusive of mineral reserves.

ROYALTY PORTFOLIO

Global Conventional Royalties





Langer Heinrich (1)

Past Producer Ready for Restart

A\$0.12/kg U₃O₈ Production Royalty





Michelin (2, 3)

Large Resource in Top Jurisdiction

2% GRR

Erongo, Namibia Labrador, Canada Location Owner / Operator Paladin Energy/CNNC Paladin Energy Orebody Type Surficial Calcrete Metasomatic Mine Type Open Pit Open Pit/Underground In Production Development Stage

- Paladin released updated Restart Plan on November 4, 2021
- Restart capital updated to US\$125M as of December 31, 2023
- 17-year mine life with production target of 77.4 Mlbs. U₃O₈
- Targeting production to resume in Q1 of calendar year 2024

- Historical PEA issued by Fronteer Development in 2009
- Paladin acquired Michelin in 2011 for C\$260.9M
- Low technical risk project in a premier uranium jurisdiction
- Exploration drilling commenced in Q4 2023

Resources U_3O_8 (Mlbs) $^{(2,3,4)}$		
Measured	100.2	38.0
Indicated	19.5	67.6
Inferred	8.4	22.1

⁽¹⁾ Sourced from Paladin Energy Ltd.'s Annual Report for the year ended June 30, 2022. Measured and Indicated Resources are inclusive of those Mineral Resources modified to produce the Ore Reserves and includes stockpiled material as Measured resources. JORC compliant. Cut-off of grade of 200ppm U₃O₈ applied to in-situ, with a cut-off grade of 250 ppm U₃O₈ applied to stockpiles. Updated CAPEX as per Quarterly Activities Report for the period ended December 31, 2023. Further details available in Paladin Energy Ltd.'s ASX announcements and filings.

Royalty

Overview

⁽²⁾ This PEA is not being treated as current by URC.

Sourced from Paladin Energy Ltd.'s Annual Report for the year ended June 30, 2022, and the Quarterly Activities Report for the period ending 31 December 2023. Resources were estimated in accordance with JORC with cut-off grades ranging between 0.2% - 0.5% and with an assumed uranium

⁽⁴⁾ There is no certainty that all or any part of the mineral resources will be converted into mineral reserves. Mineral resources are stated exclusive of mineral reserves.

ROYALTY CORP

ROYALTY PORTFOLIO

US Conventional Royalties – Arizona/New Mexico







	Anderson ⁽¹⁾	Workman Creek (2)	Roca Honda ⁽³⁾
Royalty	1% NSR	1% NSR	4% GRR
Location	Arizona	Arizona	New Mexico
Geological District	Date Creek Basin	Sierra Ancha/Apache Basin	Grants Mineral Belt
Owner / Operator	Uranium Energy Corp.	Uranium Energy Corp.	Energy Fuels Inc.
Orebody Type	Sandstone-Hosted	Sandstone-Hosted	Sandstone-Hosted
Stage	Development	Development	Advanced
Resources U ₃ O ₈ (Mlbs) (1, 2, 3, 4)			
Measured	-	•	2.0
Indicated	32.1	•	15.6
Inferred	-	4.5	13.8
Overview	 Updated S-K 1300 Initial Assessment submitted on July 1, 2022 Large conventional open-pit asset 	mineralogical paragenetic and metallurgical studies	 Section 17 resources stated at 3.1 Mlbs of Indicated and 2.6 Mlbs of Inferred resources of that total Updated PEA states average annual sales of 2.5 Mlbs U₃O₈ over 11 years of operation All-in Sustaining Cost stated at US\$39.12/lb. U₃O₈

⁽¹⁾ Anderson resource sourced from the Initial Assessment titled "Anderson Uranium Project Initial Assessment - US SEC Subpart 1300 Regulation S-K Report, Yavapai County, Arizona, USA", with an effective date of July 1, 2022, prepared for Uranium Energy Corp., and estimated in accordance with S-K 1300.

⁽²⁾ Workman Creek resources sourced from the Initial Assessment titled "2022 Initial Assessment titled "2022 Initial Assessment titled "2022 Initial Assessment to the Workman Creek Project, Central Arizona - US SEC Subpart 1300 Regulation S-K Report, Gila County, Arizona, USA", with an effective date of February 14, 2023, prepared for Uranium Energy Corp., and estimated in accordance with S-K 1300.

⁽³⁾ The Roca Honda royalty only applies to Section 17 of the project. Roca Honda resources sourced from the technical Report on the Roca Honda Project, McKinley County, New Mexico, USA", with an effective date of February 22, 2022, and prepared by SLR International Corporation for Energy Fuels Inc., estimated in accordance with both NI 43-101 and S-K 1300.

⁽⁴⁾ There is no certainty that all or any part of the mineral resources will be converted into mineral reserves. Mineral resources are stated exclusive of mineral reserves.

ROYALTY PORTFOLIO

URANIUM ROYALTY CORP

US Conventional Royalties – Utah/Colorado

Utah San Rafael Energy Queen Slick Rock Wyoming South Da Nebr				
Arizona New Mexico	Slick-Rock ⁽²⁾	Whirlwind ^(1, 3, 5)	Energy Queen ^(1, 3, 6)	San Rafael ^(1, 4, 7)
Royalty	1% NSR	2-4% GRR	1% GRR	2% NSR
Location	Colorado	Utah/Colorado	Utah	Utah
Geological District	Grants Mineral Belt	Uravan Mineral Belt	La Sal Mineral Belt	San Rafael Uranium District
Owner / Operator	Anfield Energy	Energy Fuels Inc.	Energy Fuels Inc.	Western Uranium & Vanadium
Orebody Type	Sandstone-Hosted	Sandstone-Hosted	Sandstone-Hosted	Sandstone-Hosted
Stage	Advanced	Development	Development	Development
Resources U ₃ O ₈ (Mlbs) (1, 2, 3, 4, 5, 8)				
Measured	-	-	-	-
Indicated	-	1.0	-	3.4
Inferred	7.7	2.0	0.75	1.9
Overview	 PEA released on March 30, 2023 stating combined economics with the nearby Velvet-Wood mine Average production stated at 750k pounds per year over 15 years 	• Energy Fuels preparing to restart production at Whirlwind within one year, if market conditions allow	 Past producing mine with production stopped in 1983 Energy Fuels announced restart of production on the La Sal Project, which includes the Energy Queen mine area 	 More than 3,000 historical holes drilled Adjacent mines using conventional underground mining, but structural potential for In-Situ Recovery

- (1) The royalty does not apply to the entire project area covered by this estimate.
- (2) Slick Rock resources sourced from the news release on March 30, 2023 titled "Anfield Energy Demonstrates the Economic Viability of its Velvet-Wood and Slick Rock Uranium and Vandium Project".
- (3) Energy Fuels Inc. Form 10-K for the fiscal year ended December 31, 2021. News release on December 21, 2023 titled, "In Response to Surging Prices, Supportive Government Policies, and a Domestic Focus on Security of Supply, Energy Fuels Has Commenced Production at Three of its U.S. Uranium Mines". While production restart is anticipated on the La Sa Project, URC does not anticipate production will occur on the area applicable to the Energy Queen royalty in the near term.
- (4) Western Uranium & Vanadium Corp. Corporate Presentation dated January 2024
- (5) NI 43-101 Technical Report titled "Whirlwind Property (Including Whirlwind, Far West, and Crosswind Claim Groups and Utah, State Metalliferous Minerals Lease ML-49312)", with an effective date of March 15, 2011, prepared for Energy Fuels Resources.
- (6) S-K 1300 Technical Report titled "Technical Report on La Sal Project, San Juan County, Utah, USA.", with an effective date of February 22, 2022, prepared by SLR International Corporation for Energy Fuels Inc.
- (7) Historical NI 43-101 Technical Report titled "NI 43-101 Technical Report on the San Rafael Uranium Deposit and the Down Yonder Uranium Deposit, Emery County, Utah, USA", with an effective date of November 19, 2014, prepared for Pinion Ridge Mining LLC, Homeland Uranium Inc. (Utah) and Homelan Uranium Inc. (Canada). URC is treating such estimate as historical in nature and notes that a qualified person has not done sufficient work to classify the historical estimates as current mineral resources.
- (8) There is no certainty that all or any part of the mineral resources will be converted into mineral reserves. Mineral resources are stated exclusive of mineral reserves.

Royalty Model & Our Approach

URC OFFERS PARTNERSHIP "VALUE-ADDED" RELATIONSHIPS WITH PORTFOLIO COUNTERPARTIES

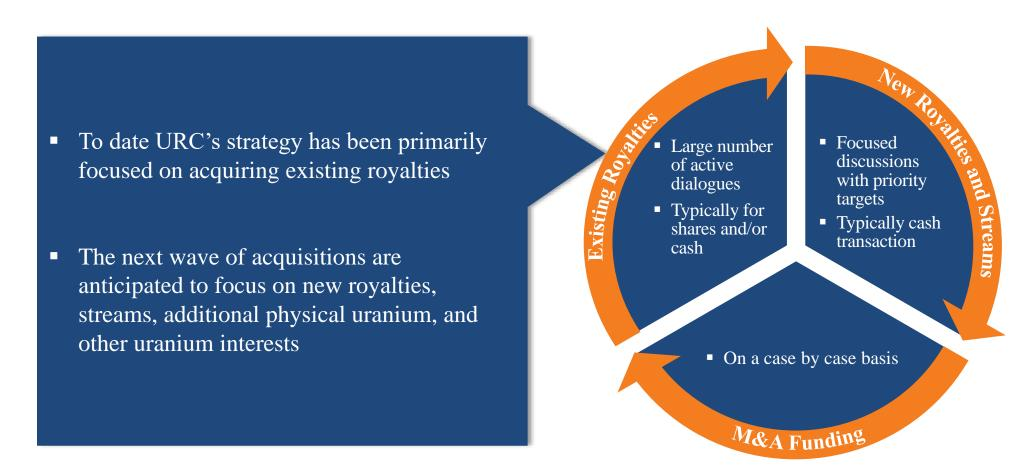
URC is vested in the success of its portfolio counterparties

Thorough due diligence and **Ability to provide** selection process offers third party non-dilutive Project Financing endorsement to projects in the URC portfolio **Experienced URC team offers** uranium market and **URC** capital markets presence development insights provides expanded visibility to counterparty management and boards

THE RIGHT MODEL FOR AN IMPROVING MARKET

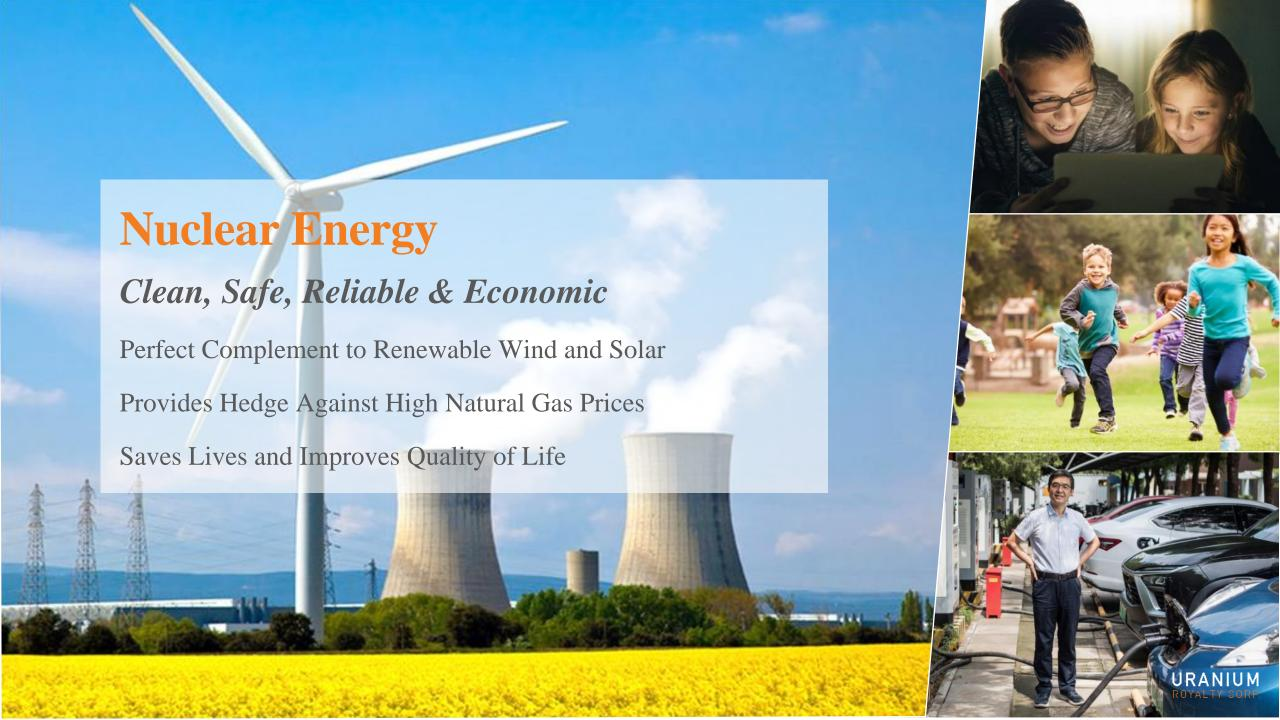
Royalty Companies vs. Operators	URANIUM ROYALTY CORP	Operating Companies	Uranium ETF	Physical Funds Participation U
Exposure to Uranium Price	✓	✓	√	√
Fixed Operating Costs	✓	*	√	√
No Development or Sustaining Capital Costs	✓	*	✓	✓
Exploration & Expansion Upside Without the Associated Costs	✓	*	*	*
Diversified Asset Portfolio	✓	√	√	*
Ability to Grow Without Increased Management	√	*	√	√

OUR STRATEGY: OPPORTUNITY FOR EXISTING AND NEW ROYALTIES, STREAMS, AND PHYSICAL URANIUM



URC has a flexible strategy and desire to be a partner in growth

Uranium Market Overview



TRIPLING OF NUCLEAR ENERGY BY 2050 —

A Historic Pledge Announced at COP 28 for Global Expansion Led by the U.S.

Operable Reactors Worldwide*



CHINA Government is expected to approve 6-8 new reactors/year for the foreseeable future⁸. In total, China has 55 reactors in operation, 27 under construction, 41 planned, and 158 proposed²

SOUTH KOREA current government has reversed the country's nuclear phaseout plans from prior administration- in the new plan Nuclear energy will account for 35% of South Korea's electricity generation by 2036⁷

Units Under Construction* 68

New Reactors Connected since 2014**



Reactors Planned and Proposed Worldwide¹









INDIA plans for 20 new reactors by 2031^{5}

JAPAN 33 operable reactors⁶. Energy Plan targeting 20-22% nuclear power, nuclear deemed essential to achieve net-zero target by 2050. The majority of Japanese support restarting idled nuclear reactors for the first time in over a decade

BULGARIA energy strategy includes 4 new nuclear reactors¹¹

U.A.E. 3 operable reactors; 1 unit under construction³

RUSSIA is building 36 reactors in China, India, Bangladesh, Turkey, Egypt, Iran, Finland, Belarus, Slovakia, Armenia, Uzbekistan and Hungary

FINLAND New survey from Finnish Energy reveals that support for nuclear is higher than ever in history⁹

U.K. upgrading nuclear fleet to new advanced reactors - wants 25% of its electricity from nuclear power, signals a significant shift in the country's energy mix

SWEDEN announced plans to construct 2 large- scale reactors by 2035 and the equivalent of 10 new reactors by 2045¹⁰

FRANCE to build 6-14 new reactors⁴

U.S. has maintained a 20% market share for 30 years with power uprates and efficiency = to about 8 new reactors 12 – A Stealth Growth Story!

REVERSAL OF EARLY RETIREMENTS- PLANT LIFE EXTENSIONS-



- Nuclear phase-outs or reductions are being abandoned
- License renewals- Operational extensions to 80 years
- Power uprates- Equivalent to 8 new large-scale reactors in the U.S. alone







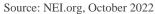




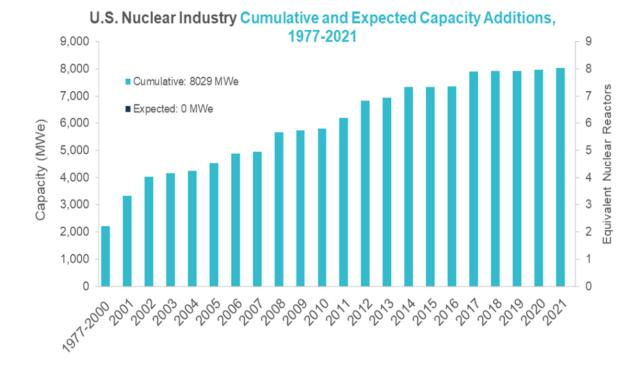








UPRATES



SMALL MODULAR REACTOR (SMR)

An Important Emerging Market

Small Modular Reactors (SMR's)

Scalable, factory-built, smaller footprint, flexible operations, manageable investments, cost competitive, unique applications

Advanced Reactors

Leverages pros/cons of previous designs, takes advantage of technological and material advances, fuel cycle advances, higher efficiencies

New Applications

Hydrogen production, clean water through de-salinization, transportation, waste solutions, medicine





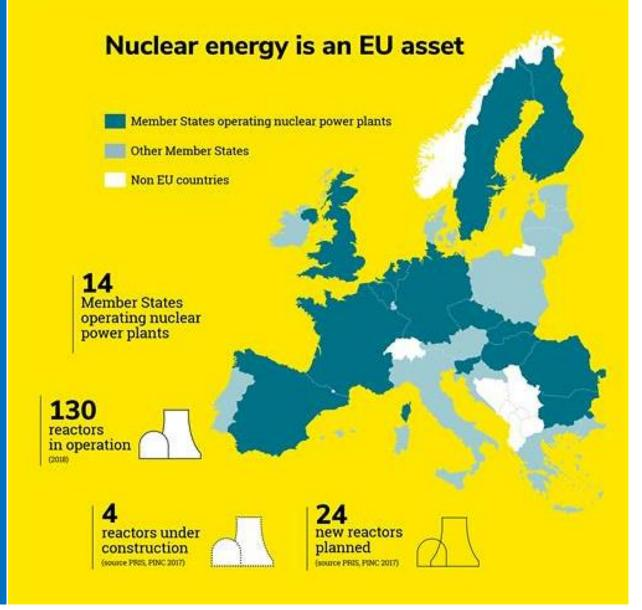




Global Approval for Nuclear Power Continues to Grow

EU Taxonomy Includes Nuclear as an Environmentally Sustainable Investment





REACTOR DEMAND SIGNIFICANTLY EXCEEDS PRIMARY PRODUCTION

U.S. Uranium Production Needed to Fill Gap

2024 Demand expected ~ 197 M lbs.

2024 Production expected ~ 155 M lbs.

2024 Production gap is ~ 41 M lbs. below requirements

Cumulative gap in 2025 is >66 M Lbs. and ~406 M Lbs. by 2034



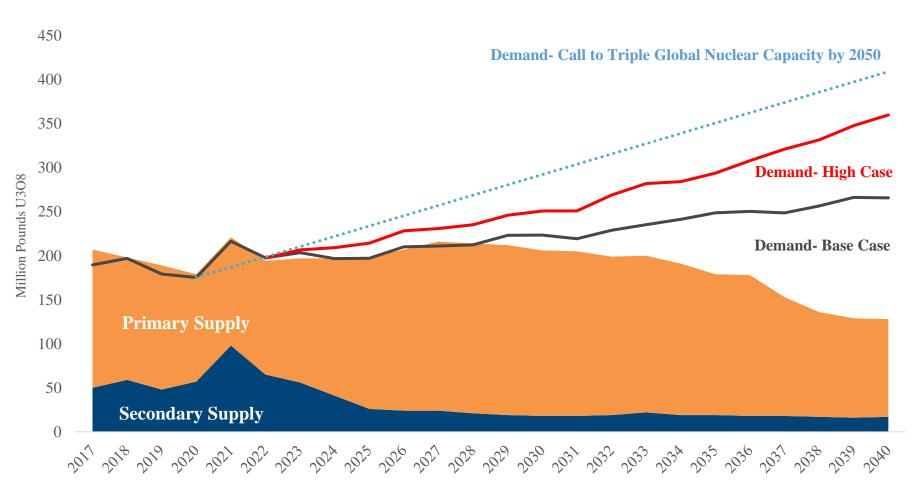




Source: UxC Market Outlook Q1 2024

URANIUM ROYALTY CORP

URANIUM DEMAND Need for New Production – Beyond Existing Mines



- Inventory Overhang Largely Drawn

 Down- More Rapidly than Expected
- Secondary Supply from Russia to
 Western Nations is being
 Reduced/Eliminated
- Enrichment Underfeeding is Changing to Overfeeding- Increasing Uranium
 Demand
- Within the Permitting and Development
 Lead Times to Bring on New Mines

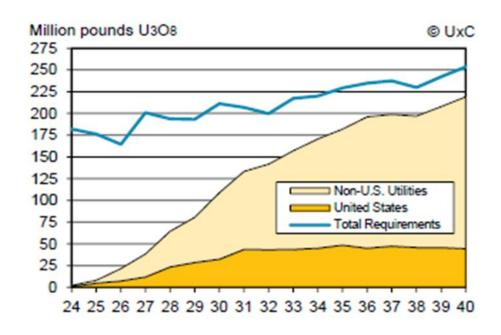
Source: UxC Market Outlook Q1 2024

UTILITY PROCUREMENT CYCLE:

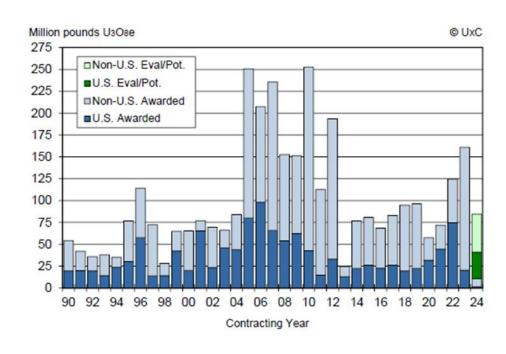
Old Contracts Rolling Off... New Contracts Need to be Signed

1.24 Billion Pounds of Contracting needed by 2035!

Utility Uncommitted Demand



Historic Long-Term Contracting



Source: UxC Market Outlook Q1 2024

URANIUM ROYALTY CORP



OFFERS INVESTORS:

- First mover pure-play uranium royalty exposure
- Diverse royalty portfolio in key jurisdictions
- Physical uranium exposure
- Experienced team that understands uranium's unique risks/rewards
- Nuclear energy gaining broader acceptance in a carbon-constrained world
- Robust uranium demand and curtailed mine production have rebalanced market fundamentals

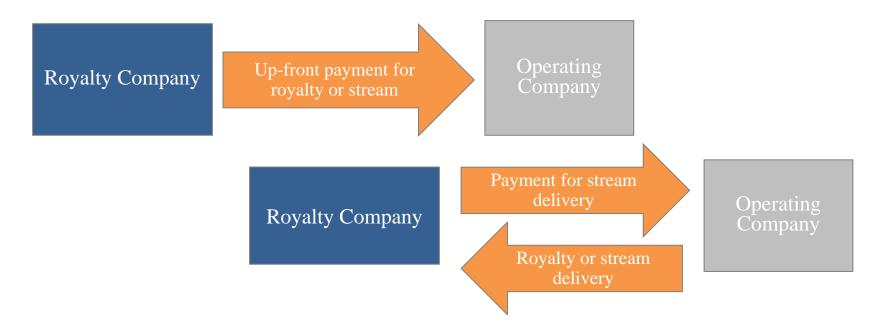
Emerging need for new production creates mutually beneficial royalty financing opportunities



ROYALTY AND STREAMS 101

"Royalties" are a payment to a royalty holder by a property owner, or project operator, and is typically based on a percentage of the minerals produced and the revenues or profits generated from the property

"Streams" are physical commodity purchase agreements where, in exchange for an upfront deposit and ongoing payments for metal delivered, the holder purchases all or a portion of one or more metals produced from a mine, at a preset price.



URANIUM ROYALTY CORP

TYPES OF ROYALTIES

Gross Revenue Royalty (GRR)	 A type of royalty interest entitling the holder thereof to a share of the total revenue stream from the sale of production from the property, which may or may not include deductions. GRR may also be referred to as a "gross value royalty" (GVR) or "gross overriding royalty" (GORR) URC GRR royalties include McArthur River, Michelin, Lance, Roca Honda, Dewey Burdock, Whirlwind, and Energy Queen
Net Profit Interest (NPI)	 A type of royalty interest entitling the holder thereof to a share of the profit realized from the sale of production from the property after deducting costs related to production. URC has a NPI royalty on Reno Creek, Dewey-Burdock, Cigar Lake, and Dawn Lake
Net Smelter Returns (NSR)	 A type of royalty interest entitling the holder thereof to a share of the value of production or net proceeds of the sale of the product received by the operator from a smelter or refinery. URC NSR royalties include Roughrider, Church Rock, Anderson, Slick Rock, Workman Creek, and San Rafael.
Production Royalty (PR)	 Based on metal produced, often at a predetermined fixed price. URC has a PR on the Langer Heinrich Project.
Metal Streams	 Streams are distinct from royalties. They are metal purchase agreements where, in exchange for an upfront deposit and ongoing payments for metal delivered, the holder purchases all or a portion of one or more metals produced from a mine, at a preset price. URC does not currently hold any streaming interests. However, part of its strategy includes the potential acquisition of streams on primary uranium and uranium by-product assets. Widely used in the global mining sector.



UROY: NASDAQ | **URC**: TSX

The First and Only Pure Play Uranium Royalty Company

Uranium Royalty Corp.

Toll Free: 1.855.396.8222 Phone: 604.396.8222

Email: Info@UraniumRoyalty.com

www.UraniumRoyalty.com

Corporate Office:

1188 West Georgia Street, Suite 1830, Vancouver, BC, V6E 4A2

Canada

President & CEO:

Scott Melbye

Investor Relations:

Phone: 604.396.8222

Email: Info@UraniumRoyalty.com